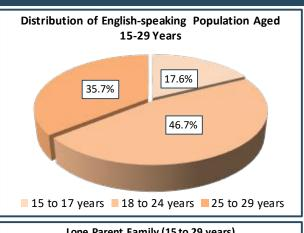
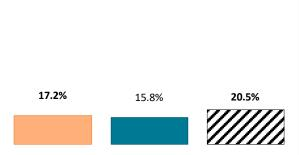
RTS de l'Estrie – CHU de Sherbrooke - Population Aged 15 to 29 Years, 2021

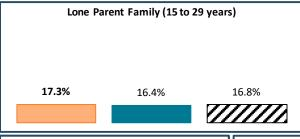


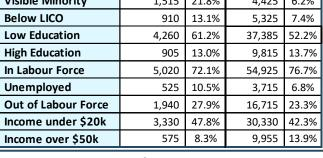
RTS de l'Estrie – CHU de Sherbrooke - Population Aged 15 to 29 Years

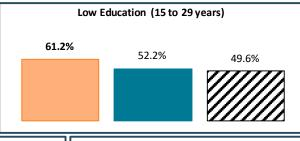
<u>Characteristics</u>	English Speakers		French Speakers	
	Total	%	Total	%
Total Population	41,075	8.3%	452,950	91.4%
Aged 15 to 29 years	7,050	17.2%	71,770	15.8%
Lone Parent Family	1,205	17.3%	11,720	16.4%
Living Alone	685	9.8%	7,995	11.2%
Recent Inter-prov.	325	4.7%	400	0.6%
Recent Immigrants	920	13.2%	1,830	2.6%
Visible Minority	1,515	21.8%	4,425	6.2%
Below LICO	910	13.1%	5,325	7.4%
Low Education	4,260	61.2%	37,385	52.2%
High Education	905	13.0%	9,815	13.7%

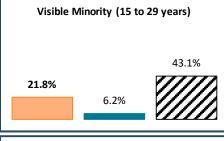


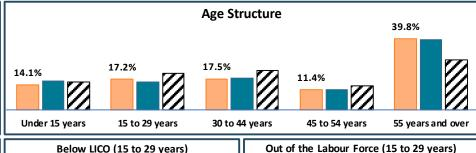
Proportion of the Population Aged 15 to 29

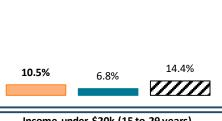




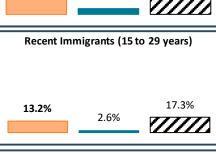


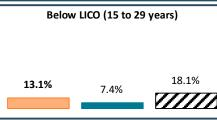


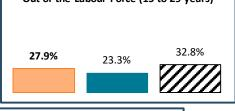


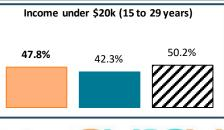


Unemployment (15 to 29 years)









Legend
Local English speakers

■ Local French speakers

☑ Québec's English speakers



